

STATISTICAL REPORT 2015 - 2016



Union Room, 159 - 801.581.5849 - www.learningabroad.utah.edu

STATISTICAL REPORT 2015 - 2016

INTRODUCTION

The 2015-2016 Academic Year was an exciting time for Learning Abroad at the University of Utah (The U). The U made a number of advancements in best practices, the integration of Learning Abroad experiences into the on-campus community, and student participation. The information in this report provides a snapshot of our progress. To get you started, here are some highlights from the 2015-2016 school year:

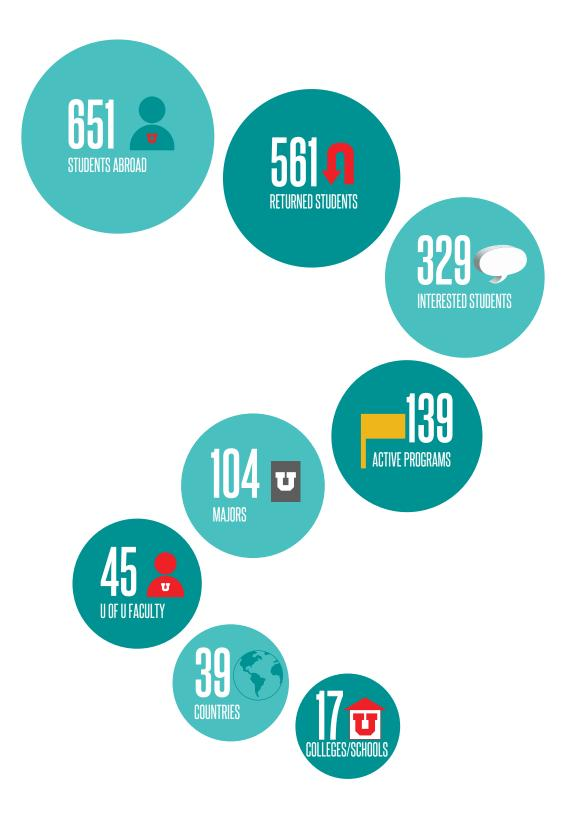
- Faculty increased their commitment to helping students develop transferable skills through Learning Abroad Programs, resulting in a 25% increase in experiential activities such as Career Development, Community Engagement, Language Immersion, and Research Experience.
- Students from 28 new majors and 2 new colleges participated in Learning Abroad Programs in 2015-2016, significantly diversifying the academic profile of Learning Abroad participants.
- University of Utah students received over \$375,000 in scholarship support for Learning Abroad Programs.

LIMITATIONS

The data in this report relates to the programs listed on the Learning Abroad website and is not representative of all international activities at the University of Utah. As you read the report, please keep in mind that, due to cross listed programs, dual majors, traveling programs, and other individual factors, some statistics will exceed the total number of programs offered and the total number of students. If you have any questions about the information provided in this report, please contact Learning Abroad at 801-581-5849. Thank you for your interest in Learning Abroad at the University of Utah!

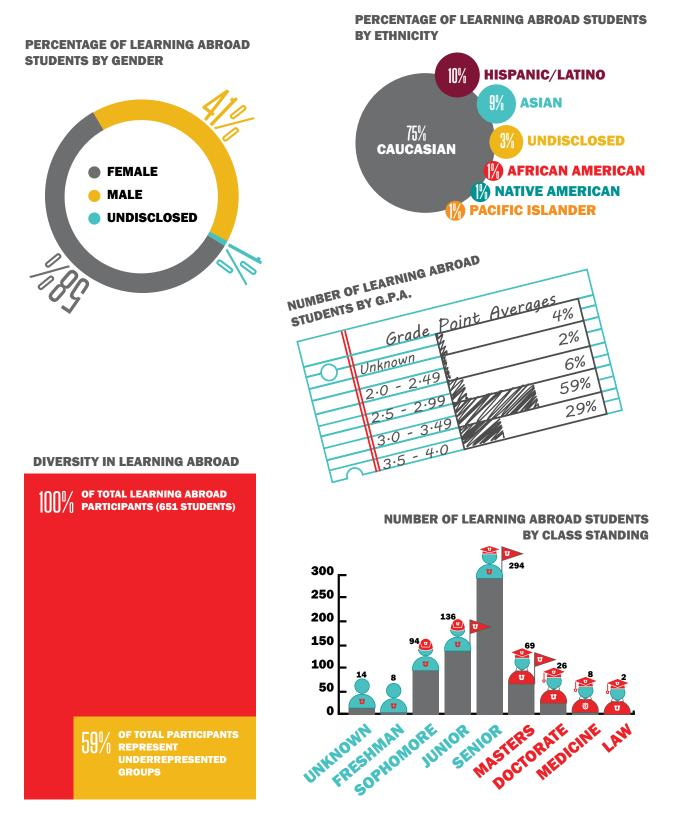
FAST FACTS

This section provides a basic snapshot of Learning Abroad activities at the University of Utah during the 2015-2016 Academic Year. Our office provided unique services and support to each group or demographic listed below.



STUDENT PROFILE

Learning Abroad provides support for students from across the University. In 2015-2016, our students represented a variety of demographic groups from all class standings. Additionally, Learning Abroad had significant success reaching underrepresented student groups and first generation college students.



LOCATIONS

Learning Abroad offers programs in more than 50 countries. Below is a breakdown of where our students went by program type.

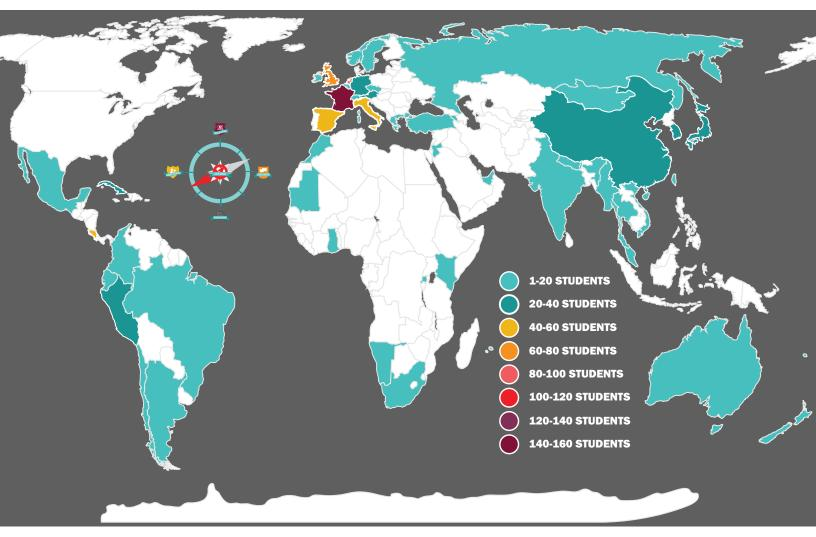
HOST COUNTRY	TOTAL	AFFILIATE	TATE	EXCHANGE	FACULTY-LED	GLOBAL CAMPUS
Argentina	3	3	-	-	-	-
Armenia	15	-	-	-	15	-
Australia	11	6	-	5	-	-
Brazil	2	-	-	2	-	-
Chile	1	1	-	-	-	-
China	67	-	-	1	66	-
Costa Rica	12	4	-	-	8	-
Cuba	41	1	-	-	40	-
Czech Republic	3	3	-	-	-	-
Denmark	1	1	-	-	-	-
Dominican Republic	1	1	-	-	-	-
Ecuador	4	-	-	-	4	-
Fiji	8	-	-	-	8	-
France	97	10	-	-	87	-
Germany	28	-	1	15	12	-
Ghana	32	-	-	-	32	-
Greece	23	-	-	3	20	-
Hong Kong	8	-	-	1	7	-
India	15	-	2	-	13	-
Ireland	2	2	-	-	-	-
Italy	64	10	-	-	54	-
Japan	37	2	5	-	30	-
Jordan	3	3	-	-	-	-
Mexico	1	1	-	-	-	-
Nepal	10		-	-	10	-
Netherlands	5	3	-	2	-	-
New Zealand	1	1	-	-	-	-
Norway	2	1	-	1	-	-
Peru	14	2	-	-	12	-
Russia	5	5	-	-	-	-
Rwanda	1	-	1	-	-	-
South Africa	1	-	-	1	-	-
South Korea	73	4	-	8	57	4
Spain	47	23	-	1	23	-
Sweden	1	1	-	-	-	-
Switzerland	3	-	-	-	3	-
Thailand	15	1	-	-	14	-
Tonga	2	-	-	-	2	-
United Kingdom	85	5	-	2	78	-

NUMBER OF LEARNING ABROAD STUDENTS BY HOST COUNTRY(IES) & PROGRAM TYPE

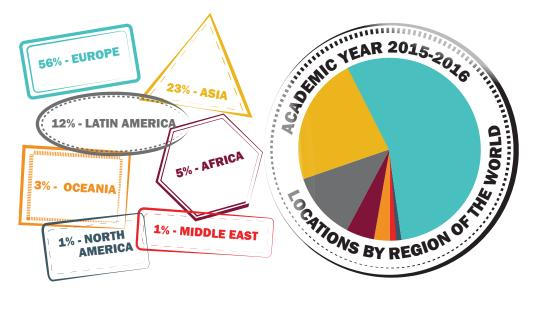


LOCATIONS

NUMBER OF LEARNING ABROAD STUDENTS BY COUNTRY

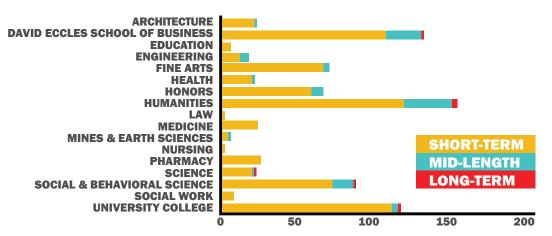


PERCENTAGE OF LEARNING ABROAD STUDENTS BY REGION



ACADEMICS

Learning Abroad provides support for academic units across campus. In 2015-2016, students from 17 Schools or Colleges and 115 majors participated in Learning Abroad Programs. More than 45 faculty members actively promoted and supported Learning Abroad Programs.



NUMBER OF LEARNING ABROAD STUDENTS BY ACADEMIC COLLEGE/SCHOOL & PROGRAM LENGTH

COLLEGE/SCHOOL	SHORT-TERM	MID-LENGTH	LONG-TERM	TOTAL
ARCHITECTURE	20	1	-	21
DAVID ECCLES SCHOOL OF BUSINESS	106	22	1	129
EDUCATION	5	-	-	5
ENGINEERING	12	5	-	17
FINE ARTS	65	4	-	69
HEALTH	18	2	-	20
HONORS	57	8	-	65
HUMANITIES	116	31	5	152
LAW	2	-	-	2
MEDICINE	22	-	-	22
MINES & EARTH SCIENCES	3	2	-	5
NURSING	1	-	-	1
PHARMACY	24	-	-	24
SCIENCE	18	1	1	20
SOCIAL & BEHAVIORAL SCIENCE	71	14	1	86
SOCIAL WORK	7	-	-	7
UNIVERSITY COLLEGE	109	4	2	115
UNKNOWN	15	-	-	15



ENGINEERING - SCIENCE MINES & EARTH SCIENCES



ARCHITECTURE + PLANNING FINE ARTS - HUMANITIES

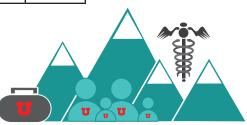
ACADEMICS

NUMBER OF LEARNING ABROAD STUDENTS BY ACADEMIC MAJOR

MAJOR	STUDENTS	MAJOR	STUDENTS	MAJOR	STUDENTS
Accounting	20	Geoscience	3	Pre-Architectural Studies	2
Anthropology	10	German	3	Pre-Athletic Training	1
Applied Mathematics	1	Health, Promotion & Education	6	Pre-Ballet	1
Architectural Studies	1	Health, Society & Policy	6	Pre-Biology	2
Architecture	12	Healthcare Administration	4	Pre-Biomedical Engineering	2
Art	2	History	4	Pre-Chemistry	1
Art History	2	History Teaching	1	Pre-Computer Science	5
Asian Studies	8	Human Development & Family Studies	5	Pre-Business	76
Athletic Training	1	Information Systems	3	Pre-Education	2
Ballet	2	Intermediate Mechanical Engineering	1	Pre-Environmental & Sustainability Studies	1
Biology	8	International Affairs & Global Enterprise	2	Pre-History	1
Biomedical Engineering	5	International Studies	89	Pre-International Studies	1
Business Administration	43	Japanese	6	Pre-Med Lab Science	1
Chemical Engineering	2	Law	2	Pre-Medicine	4
Chemistry	6	Linguistics	5	Pre-Nursing	4
Chinese	1	Management	7	Pre-Psychology	1
City & Metropolitan Planning	1	Marketing	16	Pre-Spanish	1
Civil Engineering	1	Materials Science & Engineering	2	Psychology	14
Classics	3	Mathematics	2	Public Administration	11
Communication	19	Mechanical Engineering	3	Public Health	8
Computer Science	2	Medical Laboratory Science	2	Real Estate Development	7
Design	1	Medicine	9	Religious Studies	1
Economics	12	Middle East Studies	6	Rhetoric & Writing Studies	7
Education, Culture & Society	1	Mining Engineering	2	Russian	1
Electrical Engineering	1	Modern Dance	1	Social Work	7
English	8	Music	3	Sociology	6
English Teaching	1	Nursing	1	Spanish	11
Entrepreneurship	5	Operations Management	22	Spanish Teaching	2
Environmental & Sustainability Studies	18	Parks, Recreation & Tourism	1	Special Education	4
Ethnic Studies	1	Peace & Conflict Studies	3	Speech & Hearing Science	1
Exercise & Sport Science	11	Pharmacy	24	Theater	28
Film & Media Arts	31	Philosophy	2	Undeclared	19
Finance	13	Physical Therapy	1	University Studies	1
French	9	Physician Assistant	5	Urban Ecology	7
Gender Studies	1	Physics	4		
Geography	2	Political Science	20		



BUSINESS - EDUCATION - LAW SOCIAL & BEHAVIORAL SCIENCE



LEARNING ABROAD

HEALTH - MEDICINE - NURSING - PHARMACY - SOCIAL WORK

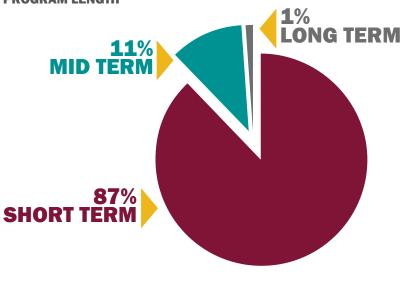
PROGRAM PORTFOLIO

Learning Abroad offers over 500 programs. In 2015-2016, students participated in 139 different faculty-led, affiliate, exchange, global campus, and temporary academic travel enrollment (TATE) programs.

LEARNING ABROAD PROGRAM TYPES

PROGRAM	DESCRIPTION	
FACULTY - LED	U of U faculty lead short- term programs & teach U of U courses	PERCENTAGE OF LEARNING ABROAD STUDENTS BY PROGRAM TYPE
AFFILIATE	U of U partner organizations provide on- site support for a variety of programs, internships, & volunteer options	FACULTY-LED 14% AFFILIATE
global Campus	U of U international extended campuses offering U of U credit abroad	EXCHANGE
EXCHANGE	U of U agreements designed for U of U students to enroll in universities abroad for one to two semesters	1% TATE 1% GLOBAL CAMPUS
TATE	U of U programs for individual students or one-time programs offering U of U credit on campus	

PERCENTAGE OF LEARNING ABROAD STUDENTS BY PROGRAM LENGTH



LEARNING ABROAD PROGRAM LENGTHS*

LENGTH	DESCRIPTION
SHORT TERM	10 Weeks or Less
MID TERM	10-16 Weeks
LONG TERM	16 Weeks or More

FACULTY-LED

Faculty-led programs were sponsored by 12 colleges in 2015-2016, supporting students from over 100 majors. Faculty-led programs took place in 24 countries during the fall break, winter break, spring break, and summer terms.

NUMBER OF LEARNING ABROAD STUDENTS BY UNIVERSITY OF UTAH FACULTY-LED PROGRAM

PROGRAM NAME	PRIMARY SPONSORING COLLEGE	TOTAL	% U OF U MATRICULATED
*Cuba: Community, Complexity and Change	Social & Behavioral Science	26	100.00%
*Business Law in Rome	David Eccles School of Business	10	90.00%
*Business Scholars: Session A	David Eccles School of Business	23	96.00%
*Business Scholars: Session B	David Eccles School of Business	26	100.00%
*Business Scholars: Session C	David Eccles School of Business	31	100.00%
*Business Scholars: Session D	David Eccles School of Business	19	100.00%
*Entrepreneurship in Cuba	David Eccles School of Business	14	100.00%
*Environmental Conflict, Water Quality, & Mining in Ecuador	Mines & Earth Science	4	100.00%
*Environmental & Sustainability Studies in Costa Rica	Social & Behavioral Science	8	100.00%
*Exploring Social & Political Culture in Ghana	Social Work	11	100.00%
*Film and Media Arts in Italy	Fine Arts	17	100.00%
*Finance in Paris	David Eccles School of Business	2	100.00%
*First Ascent Scholars	David Eccles School of Business	10	100.00%
*Global Health in Armenia	School of Medicine	15	100.00%
*Global Health in Ghana	School of Medicine	21	100.00%
*Going Global in the College of Education: Peru	Education	12	92.00%
*Greece From Minoan to Modern Times	Humanities	20	70.00%
*Himalayan Film in Katmandu	Fine Arts	5	100.00%
*Intensive Chinese Language in Tianjin, China	Humanities	9	80.00%
*Intensive French Language in Grenoble, France	Humanities	19	100.00%
*Intensive German Language in Kiel, Germany	Humanities	2	100.00%
*Intensive Italian Language in Siena, Italy	Humanities	10	100.00%
*Intensive Japanese Language in Osaka, Japan	Humanities	17	100.00%
*Intensive Spanish Language in Oviedo, Spain	Humanities	23	96.00%
*International Accounting in London	David Eccles School of Business	9	100.00%
*International Studies in Kiel, Germany	Humanities	10	100.00%
*Materials and Construction Technology in Japanese Architecture	Architecture	13	100.00%
*Marketing and Business Law in Paris and Rome	David Eccles School of Business	8	100.00%
*Marketing and Finance in Paris	David Eccles School of Business	8	100.00%
*Marketing in Paris	David Eccles School of Business	10	100.00%
*Marketing Ready Solutions for Sustainable Urbanization in India	Humanities	6	100.00%
*Nepal Interantional Elective: Health Sciences	Medice	5	100.00%
*Real Estate Around the World	David Eccles School of Business	7	100.00%
*Strategy and Business Law in Paris and Rome	David Eccles School of Business	8	100.00%
*Strategy and Finance in Paris	David Eccles School of Business	3	100.00%
*Strategy in Paris	David Eccles School of Business	3	100.00%
*Sustainable Tourism in Fiji	Health	8	75.00%
*Temporary Academic Travel Enrollment (TATE)	Various	5	100.00%
*Thailand International Elective (TIE) - Pharmacy	Pharmacy	14	100.00%
*Theatre, Fine Arts and Humanities in London	Fine Arts	33	100.00%
*Tongan Culture and the Island Environment	Social & Behavioral Science	2	100.00%
*Wilderness Medicine in the Alps	Health	3	67.00%

EXCHANGE

Learning Abroad supports 42 exchange programs annually. Exchange programs benefit both the University of Utah and our partner universities by increasing the diversity of our campus and promoting global discourse.

INSTITUTION	COUNTRY	OUTGOING STUDENTS	INCOMING STUDENTS
Akita International University	Japan	-	1
American College of Greece	Greece	3	-
BI Norwegian Business School	Norway	1	-
Charles Stuart University	Australia	-	1
Chonnam National University	South Korea	1	-
Christian Albrechts University-Kiel	Germany	2	2
Doshisha University	Japan	1	1
Griffith University	Australia	1	5
Hanyang University	South Korea	1	1
Heidelberg University	Germany	-	3
Hong Kong University of Science and Technology	Hong Kong	1	1
Kansai Gaidai University	Japan	2	-
Keele University	United Kingdom	1	3
MCI Management Center Innsbruck	Austria	-	1
Nankai University	China	-	1
National Taiwan University	Taiwan	-	2
Nelson Mandela Metropolitan University	South Africa	1	-
Pforzheim University	Germany	13	4
Polytechnic School of the University of Sao Paulo	Brazil	2	-
Pontifical Catholic University of Peru	Peru	1	1
Seoul National University	South Korea	3	2
Sogang University	South Korea	1	-
Swansea University	United Kingdom	-	1
Tsinghua University	China	1	-
University of Chile	Chile	-	-
University of East Anglia	United Kingdom	1	-
University of Essex	United Kingdom	-	1
University of Grenoble Alps	France	-	1
University of Hull	United Kingdom	-	1
University of Oviedo	Spain	1	1
University of Sydney	Australia	1	-
University of the Americas, Puebla	Mexico	-	1
VU University Amsterdam	Netherlands	2	-
Waseda University	Japan	2	1
Yonsei University	South Korea	2	2

NUMBER OF LEARNING ABROAD STUDENTS BY UNIVERSITY OF UTAH EXCHANGE PROGRAMS

AFFILIATE

Affiliate programs offer students the opportunity to live and learn in a variety of locations and disciplines. The University of Utah officially collaborates with 13 affiliates across the globe.

COLLEGE	SHORT-TERM	MID-LENGTH	LONG-TERM	TOTAL
AMIDEAST	1	-	-	1
САРА	1	-	-	1
CEA	13	7	-	20
CIEE	13	3	-	16
DIS	1	-	-	1
ISA	11	9	-	20
Semester at Sea	-	2	-	2
SRAS	3	-	-	3
Summer School: Chonnam National University	1	-	-	1
Summer School: Sogang Korean Immersion Program	1	-	-	1
Summer School: University of Cambridge	2	-	-	2
Summer School: Waseda University	1	-	-	1
Summer School: YonSee International Summer School	1	-	-	1
TEAN	-	2	-	2
University of Minnesota	2	-	-	2
USAC	9	10	-	19

NUMBER OF LEARNING ABROAD STUDENTS BY AFFILIATE PROGRAM & PROGRAM LENGTH

GLOBAL CAMPUS: U ASIA CAMPUS

Learning Abroad provides main campus students with the opportunity to study at the University of Utah Asia Campus in Incheon, South Korea. Students can choose to study at the U Asia Campus for a semester or full year.

NUMBER OF LEARNING ABROAD STUDENTS BY GLOBAL CAMPUS: U ASIA CAMPUS

OVERVIEW	2015-2016
Learning Abroad Students	4
Majors Represented	3
Academic Year Students	1
Semester Students	3



SCHOLARSHIPS

In 2015-2016 University of Utah students received \$375,616.00 in scholarships for Learning Abroad Programs, increasing access to global learning opportunities. The information in this section was provided from the following scholarship donors: the Office for Global Engagement, University of Utah departments, exchange partners, affiliates, and government organizations.

LEARNING ABROAD STUDENT SCHOLARSHIP FUNDING BY SOURCE



SPONSOR	SCHOLARSHIP NAME	NUMBER OF RECIPIENTS	TOTAL AMOUNT AWARDED
CIEE	Global Access Initiative Grants	5	\$8,750.00
CIEE	Global Ambassadors Merit Grant	4	\$1,500.00
US Department of State	Benjamin A. Gilman Scholarship	5	\$17,500.00
US Department of Education*	Foreign Language and Area Studies Scholarship	7	\$72,516.00
USAC	USAC Network University Scholarship	1	\$750.00
USAC	USAC Network University General Scholarship	1	\$1,000.00
CEA	Travel Grant	5	\$3,200.00
CEA	Diversity Scholarship	3	\$4,400.00
CEA	Travel Voucher	7	\$4,500.00
CEA	Academic Excellence Scholarship	1	\$750.00
CEA	Generation Study Abroad Scholarship	1	\$250.00
U of U International Programs Office	International Studies Study Abroad Scholarship	5	\$7,500.00
U of U International Programs Office	Middle East Studies Study Abroad Scholarship	2	\$3,000.00
U of U Division of Public Health	Global Public Health Learning Abroad Scholarship	2	\$2,000.00
U of U Division of Public Health	Global Public Health Innovation Competition	1	\$2,500.00
Office for Global Engagement	Social Media Scholarship	19	\$20,500.00
Office for Global Engagement	Diversity Scholarship	14	\$13,500.00
Office for Global Engagement	Student Fee Scholarship	202	\$206,500.00
Office for Global Engagement	Merit Scholarship	3	\$3,000.00
Office for Global Engagement	Merit Scholarship	2	\$2,000.00
OVERA	LL SCHOLARSHIPS TOTAL	290	\$375,616.00

<u>GLOBAL U PROGRAM</u>

The Global U Program is designed to help students turn their international experience into transferable skills that are used in academics, the community, at home, and at work. By combining Learning Abroad Programs with Career Development, Community Engagement, Language Immersion, and Research Experience, students learn to articulate their skills in a valuable, marketable way. Students who complete the program are recognized with a Global U Pin for graduation and receive a co-curricular certificate of completion.

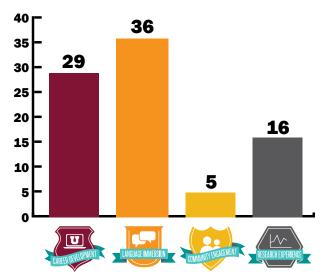
Over 200 students enrolled in the Global U Program during the 2015-2016 school year. To complete the program, students earn Learning Abroad Badges before, during, and after their program. The Badges help students identify the valuable skills that they develop through Learning Abroad Programs. The information in this section represents a summary of the Badges earned by University of Utah students while they were abroad during the 2015-2016 school year. Students completed a total of 29,148 hours of Career Development, Community Engagement, Language Immersion, and Research Experience through the Global U Program during the 2015-2016 Academic Year.

LEARNING ABROAD BADGES DEFINITIONS & HOURS

	DESCRIPTION	HOURS
CAREER DEUELOPMENT	Helps students incorporate practical professional experience while providing a global context to a student's chosen career field	30
LANGUAGE IMMERSION	Encourages students to practice language skills in a variety of settings & understand how language interacts with culture	96
RESEARCH EXPERIENCE	Allows students to participate in intense academic inquiry & consider how culture impacts international research initiatives	30
COMMUNITY ENGAGEMENT	Provides unique insights into the host culture, encourages communication, & contributes to community initiatives	30

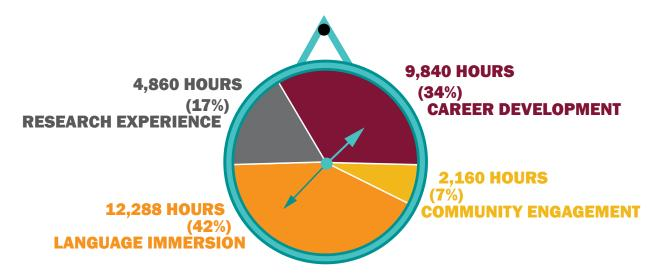


FACULTY-LED PROGRAMS OFFERING LEARNING ABROAD BADGES

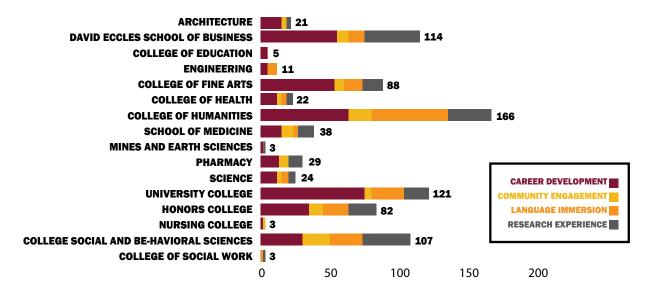


GLOBAL U PROGRAM

NUMBER OF HOURS SPENT ON LEARNING ABROAD BADGES

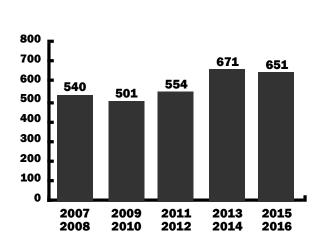


NUMBER OF LEARNING ABROAD BADGES EARNED BY COLLEGE



TRENDS

This section provides a macro-overview of Learning Abroad activity since 2007-2008.

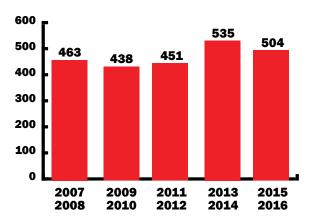


NUMBER OF LEARNING ABROAD STUDENTS:

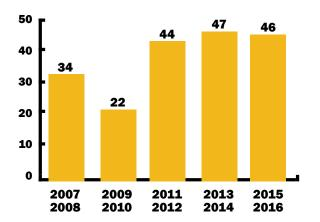
OVERALL

NUMBER OF LEARNING ABROAD STUDENTS:

FACULTY-LED PROGRAMS



NUMBER OF LEARNING ABROAD STUDENTS: EXCHANGE PROGRAMS



NUMBER OF LEARNING ABROAD STUDENTS: AFFILIATE PROGRAMS

