

STATISTICAL REPORT 2016 - 2017



Union Room, 159 - 801.581.5849 - learningabroad.utah.edu

STATISTICAL REPORT 2016 - 2017

CONTENTS

- **1** Introduction
- **2** Learning Abroad Data
- **3** Other University of Utah Departments
- **4** Institutional Data

SUGGESTED CITATION: Laux, Beth M. and Watson, Daniel. (2018). Learning Abroad Statistical Report 2016-2017. University of Utah: Salt Lake City, Utah.



INTRODUCTION

The U thinks and acts globally by increasing opportunities for students and faculty to engage in international study, teaching, research, and service.

—University Core Value #5

Learning Abroad reports annually on the U's efforts and progress towards this value. The following report examines Learning Abroad data, data from other University of Utah Departments, and Institutional data.

LIMITATIONS

This report covers speci ic programs at the U and is not representative of all international activities at the University. Furthermore, due to cross-listed programs, dual majors, traveling programs, and other individual factors, some statistics will exceed the total number of programs offered and the total number of students.

For more information, please contact Learning Abroad at 801-581-5849.

Thank you for your interest in Learning Abroad at the University of Utah!



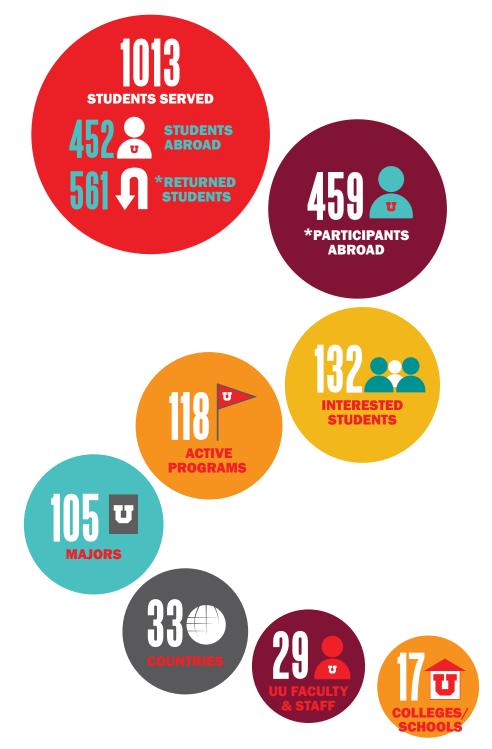
LEARNING ABROAD DATA

The 2016-2017 Academic Year was an exciting time for Learning Abroad at the University of Utah (The U). We made a number of advancements in best practices, increased outreach to students across all Academic Colleges, and saw sizable growth in student participation. The information in this report provides a snapshot of our progress. To get you started, here are some highlights from the 2016-2017 school year:

- University of Utah students received \$442,408 in scholarship support for Learning Abroad Programs – an increase of over \$60,000 from the 2015-2016 Academic Year
- Learning Abroad made significant strides towards connecting students with meaningful internship opportunities by making systematic changes in our program search.

FAST FACTS

This section provides a basic snapshot of Learning Abroad activities at the University of Utah during the 2016-2017 Academic Year. Our office provided unique services and support to each group or demographic listed below.

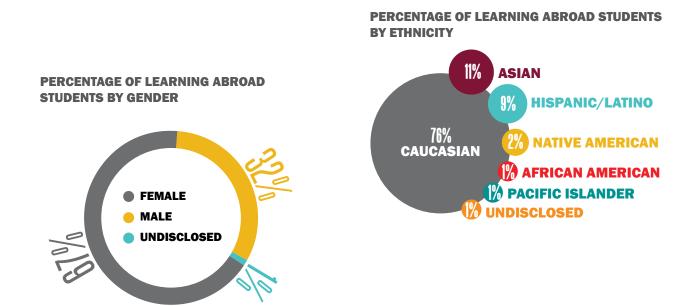


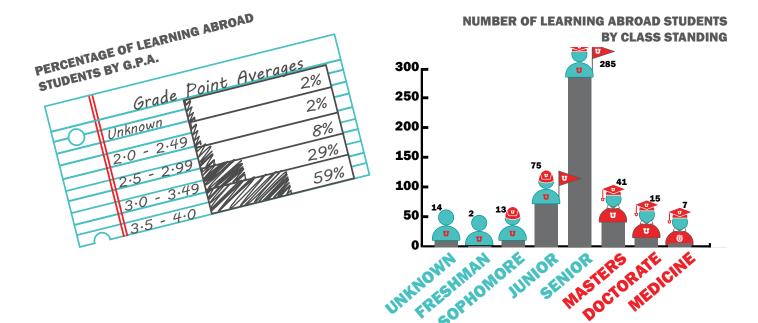
* Indicates students who upon their return have used a service w/our office.

* Includes students who went on more than one program during 16-17.

STUDENT PROFILE

Learning Abroad provides support for students across the university. In 2016-2017, our students represented an increasingly diverse demographic from all class standings. Additionally, Learning Abroad had significant success reaching underrepresented groups.





STUDENT TESTIMONIALS

Joseph Van Alstyne BA in Japanese

Akita International University Exchange




Study abroad encouraged me to open my mind to others' experiences and perspectives. It really allowed me to break out of my shell and make friendships that I intend to keep for a lifetime. Rebekah Ess PHD in Public Health Global Public Health in Ghana and Paris



Global Public Health is my passion. Learning abroad gave me my first opportunity to actually work and perform research in my field in another county. I was able to go into communities and work with locals while learning their customs and languages. It's hard to understand how others feel when they come from foreign places for school and have to collaborate.

5

Jessica Arthurs BA in Political Science AMIDEAST Area & Arabic Language Studies in Jordan



Studying abroad has been the most valuable experience of my undergraduate studies. It inspired me to seek more diversity in my education, network internationally, and push myself out of my comfort zone.

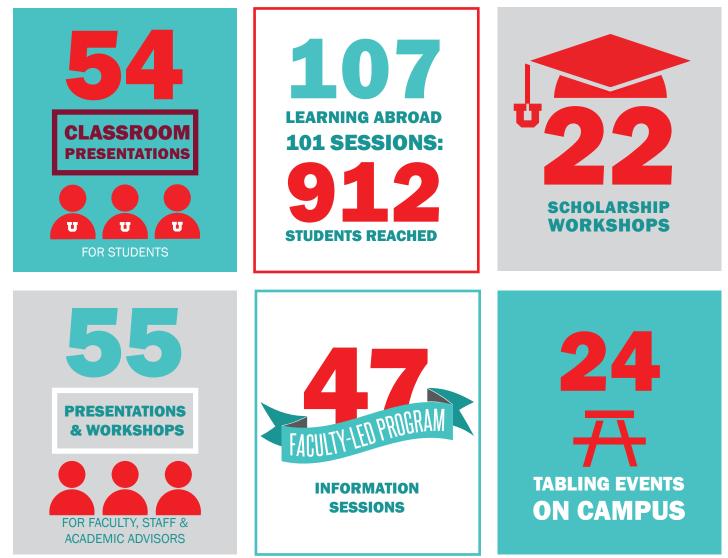
Tyrel Foster MD in Medicine Global Public Health in Ghana and Paris



Being able to see the evolution of the medical system in France juxtaposed with Ghana's medical system was an invaluable experience. I gained numerous professional contacts and lifetime friendships, as well as the research experience to be a more effective clinician.



SPRING AND FALL



500 2 2 2 STUDENTS ATTENDED SPRING LA FAIR

NIITRFACH SPRING AND FALL RETURNED STUDENT 11 **EVENTS 3** STATE REGIONAL **EVENTS FOR INCOMING EXCHANGE STUDENTS** NATIONAL **PROFESSIONAL & POSTER** PRESENTATIONS **SUMMER** EVENTS FIRST YEAR H Ε Ε **NEW & TRANSFER STUDENTS** ITATIONS TABLING PRE EVENTS EVENTS EVENTS REACHED EACHED C F **TRANSFER STUDENT** UDENTS

IDENTS

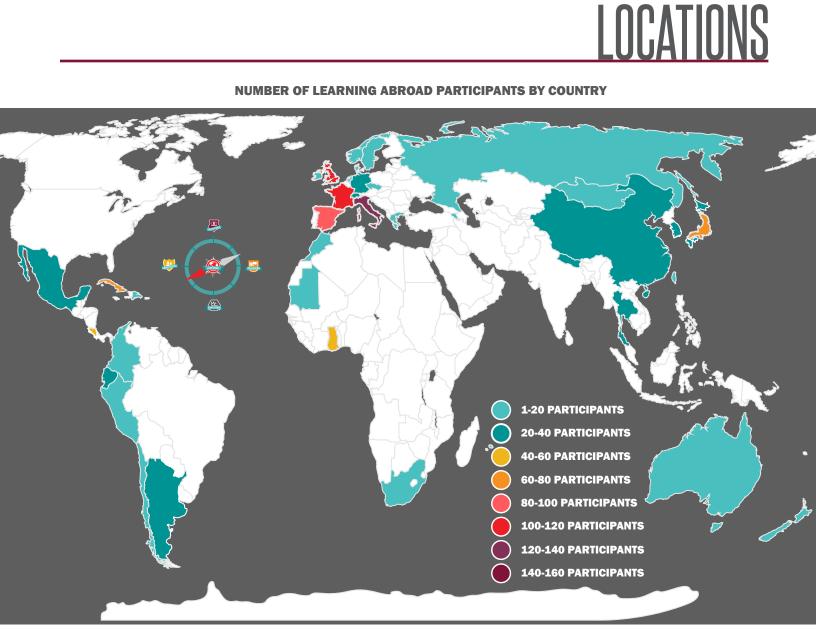
ORIENTATION

LEARNING ABROAD

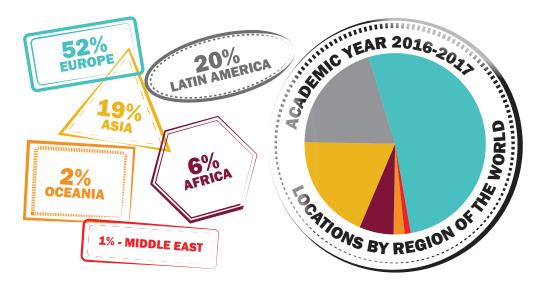
Learning Abroad offers students the ability to learn in over 50 countries, worldwide. Below is a breakdown of where our students went by program type.

HOST COUNTRY	TOTAL	AFFILIATE	TATE	EXCHANGE	FACULTY-LED	GLOBAL CAMPUS	GLOBAL INTERNSHIPS
Argentina	11	-	-	-	11	-	-
Australia	9	5	-	4	-	-	
Chile	2	1	-	1	-	-	-
China	10	2	-	-	8	-	-
Colombia	1	1	-	-	-	-	-
Costa Rica	26	3	-	-	23	-	-
Cuba	31	1	-	-	30	-	-
Czech Republic	3	3	-	-	-	-	-
Denmark	6	4	-	2	-	-	-
Dominican Republic	1	1	-	-	-	-	-
Ecuador	11	-	-	-	11	-	-
France	56	7	-	1	48	-	-
Germany	20	-	-	4	16	-	-
Ghana	24	-	-	-	24	-	-
Greece	7	-	-	1	6	-	-
Hong Kong	1	-	-	1	-	-	-
Ireland	3	3	-	-	-	-	-
Italy	60	11	-	-	49	-	-
Japan	32	4	-	5	23	-	-
Jordan	2	2	-	-	-	-	-
Mexico	10	-	-	-	10	-	-
Morocco	1	1	-	-	-	-	-
Nepal	12	-	-	-	12	-	-
Netherlands	3	3	-	-	-	-	-
New Zealand	2	1	-	-	-	-	1
Norway	1	-	-	1	-	-	-
Peru	1	1	-	-	12	-	-
Russia	6	6	-	-	-	-	-
South Africa	1	1	-	-	-	-	-
South Korea	17	5	-	10	-	2	-
Spain	43	15	-	3	22	-	3
Sweden	3	3	-	-	-	-	-
Switzerland	14	-	-	-	14	-	-
Taiwan	2	2	-	-	-	-	-
Thailand	12	1	-	-	11	-	1
United Kingdom	59	9	-	2	48	-	-

NUMBER OF LEARNING ABROAD PARTICIPANTS BY HOST COUNTRY & PROGRAM TYPE



LEARNING ABROAD PARTICIPATION BY REGION



LEARNING ABROAD

Learning Abroad provides support for academic units across campus. In 2016-2017, students from 17 Schools or Colleges and 105 majors participated in Learning Abroad Programs. More than 29 Faculty members actively promoted and supported Learning Abroad Programs.

COLLEGE/SCHOOL	SHORT-TERM	MID-LENGTH	LONG-TERM	TOTAL
ARCHITECTURE	6	1	-	7
CULTURAL & SOCIAL TRANSFORMATION	2	-	1	3
DAVID ECCLES SCHOOL OF BUSINESS	17	13	3	33
EDUCATION	2	1	-	3
ENGINEERING	19	4	1	24
FINE ARTS	55	5	-	60
HEALTH	20	6	-	26
HONORS	41	2	-	43
HUMANITIES	39	22	7	68
MEDICINE	22	-	-	22
MINES & EARTH SCIENCES	18	-	-	18
NURSING	2	-	-	2
PHARMACY	14	-	-	14
SCIENCE	28	2	-	30
SOCIAL & BEHAVIORAL SCIENCE	69	17	1	87
SOCIAL WORK	7	-	-	7
UNIVERSITY COLLEGE	32	9	4	45
UNKNOWN	6	-	-	6

NUMBER OF LEARNING ABROAD PARTICIPANTS BY COLLEGE/SCHOOL & PROGRAM LENGTH*

* LENGTH	SHORT-TERM	MID-LENGTH	LONG-TERM
DESCRIPTION	10 Weeks or Less	10-16 Weeks	16 Weeks or More



ENGINEERING - SCIENCE MINES & EARTH SCIENCES



ARCHITECTURE + PLANNING FINE ARTS - HUMANITIES

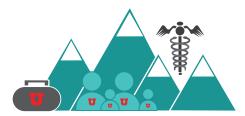
LEARNING ABROAD

NUMBER OF LEARNING ABROAD STUDENTS BY ACADEMIC MAJOR

MAJOR	STUDENTS	MAJOR	STUDENTS	MAJOR	STUDENTS
Accounting	2	Geological Engineering	1	Pre-Art History	1
Anthropology	2	Geology	1	Pre-Biomedical Engineering	1
Applied Mathematics	2	Geoscience	1	Pre-Business	8
Architectural Studies	2	German	1	Pre-Chinese	1
Art	7	Health, Promotion & Education	4	Pre-Computer Science	4
Art History	3	Health, Society & Policy	1	Pre-Design	2
Asian Studies	5	History	6	Pre-Education	4
Ballet	3	History Teaching	3	Pre-Electrical Engineering	1
Biology	16	Human Development & Family Studies	5	Pre-English	2
Biomedical Engineering	5	Information Systems	2	Pre-Games	1
Business Administration	12	International Studies	78	Pre-International Studies	2
Chemical Engineering	3	Japanese	3	Pre-Medicine	6
Chemistry	6	Kinesiology	8	Pre-Nursing	9
Chinese	3	Management	4	Pre-Occupational Therapy	1
Civil Engineering	2	Marketing	6	Pre-Political Science	1
Communication	19	Materials Science & Engineering	4	Pre-Special Education	1
Computer Science	2	Mathematics	3	Pre-Urban Ecology	1
Design	1	Mechanical Engineering	5	Psychology	20
Economics	7	Medicine	7	Public Administration	10
Educational Leadership & Policy	1	Metallurgical Engineering	4	Public Health	9
Electrical Engineering	1	Middle East Studies	3	Recreational Therapy	3
Engineering	1	Mining Engineering	2	Religious Studies	1
English	38	Modern Dance	2	Russian	5
English Teaching	2	Music	3	Social Work	7
Entrepreneurship	1	Nursing	2	Sociology	9
Environmental Science	1	Nutrition	1	Spanish	4
Environmental & Sustainability Studies	19	Operations Management	3	Spanish Teaching	3
Ethnic Studies	3	Parks, Recreation & Tourism	7	Speech & Hearing Science	1
Exercise & Sport Science	3	Peace & Conflict Studies	2	Theater	25
Film & Media Arts	22	Pharmacy	14	Undeclared	6
Finance	5	Philosophy	2	University Studies	1
French	5	Physician Assistant	6	Unknown	5
Games	1	Physics	4	Urban Ecology	3
Gender Studies	1	Political Science	21	World Languages & Cultures	2
Geography	2	Pre-Art	1	Writing and Rhetoric Studies	3



BUSINESS - EDUCATION - LAW SOCIAL & BEHAVIORAL SCIENCE



HEALTH - MEDICINE - NURSING - PHARMACY - SOCIAL WORK

PROGRAM PORTFOLIO

Learning Abroad offers students a wide variety of programming, with over 500 programs worldwide. In 2016-2017, students participated in 118 different Faculty-Led, Affiliate, Exchange, Global Campus, Global Internship, and Temporary Academic Travel Enrollment (TATE) programs.

LEARNING ABROAD PROGRAM TYPES

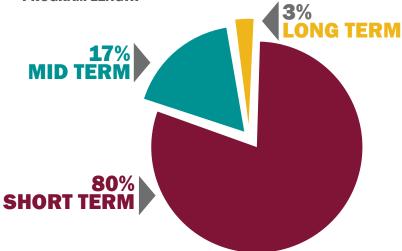
PROGRAM	DESCRIPTION
FACULTY - LED	U of U faculty led programs & teach U of U courses
AFFILIATE	UofU students join students from across the U.S. to study through organizations that provide On-site support, coursework, internships, & volunteer options
EXCHANGE	U of U students to enroll in approved universities abroad for one to two semesters
global Campus	U of U international extended campuses offering U of U credit abroad
GLOBAL INTERNSHIP	U of U partner organizations provide unique workplace experiences abroad through direct relationships with companies, organizations, and governments.
TATE	U of U programs offering U of U credit for individual students

LEARNING ABROAD PROGRAM LENGTHS*

LENGTH	DESCRIPTION	
SHORT TERM	10 Weeks or Less	
MID TERM	10-16 Weeks	
LONG TERM	16 Weeks or More	

<section-header>

PERCENTAGE OF LEARNING ABROAD PARTICIPANTS BY PROGRAM LENGTH*





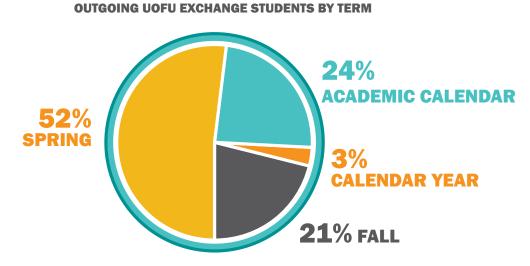
Affiliate programs offer students the opportunity to live in a variety of locations and study a wide range of disciplines. The University of Utah collaborates with 13 approved Affiliate providers around the globe.

AFFILIATE	SHORT-TERM	MID-LENGTH	LONG-TERM	TOTAL
AMIDEAST	-	-	1	1
САРА	2	-	-	2
CEA	6	7	-	13
CIEE	12	3	-	15
DIS	4	-	1	5
ISA	11	12	-	23
SRAS	3	-	-	3
Summer School: National Taiwan University	2	-	-	2
Summer School: Waseda University	2	-	-	2
Summer School: YonSei International Summer School	2	-	-	2
TEAN	4	3	-	7
University of Minnesota	2	-	-	2
USAC	10	6	-	16

NUMBER OF LEARNING ABROAD PARTICIPANTS BY AFFILIATE & PROGRAM LENGTH

EXCHANGE

Learning Abroad supports 36 exchange programs annually. Exchange programs benefit both the University of Utah and our partner universities by increasing the diversity of our campus and promoting global discourse at home and abroad.



MAJORS OF INCOMING EXCHANGE STUDENTS

Note: The majors listed below are self-reported by students

MAJOR	# OF STUDENTS
Biology	2
Business Administration	6
Chemical Engineering	1
City & Metropolitan Planning	1
Design	1
Electrical Engineering	1
Engineering	2
English	5
Exercise and Sports Science	1
Film and Media Arts	3
Geoscience	2
History	2
International Studies	1
Languages and Literature	2
Management	1
Marketing	3
Mechanical Engineering	2
Mining Engineering	1
Peace and Conflict Studies	1
Physics	1
Political Science	1
Psychology	1
Science	1
Sociology	1

LEARNING ABROAD

INSTITUTION	COUNTRY	# OUTGOING STUDENTS	# INCOMING STUDENTS
Aarhus University	Denmark	2	1
Akita International University	Japan	1	3
American College of Greece	Greece	1	-
Bahcesehir University	Turkey	-	1
BI Norwegian Business School	Norway	1	2
Charles III de Madrid University	Spain	2	-
Chonnam National University	South Korea	1	1
Christian-Albrechts University Kiel	Germany	-	1
Doshisha University	Japan	-	-
ECE Paris - Ecole d'ingénieurs	France	-	-
Griffith University	Australia	2	1
Hanyang University	South Korea	?	2
Heidelberg University	Germany	1	1
Hong Kong University of Science Technology	Hong Kong, China	1	0
Kansai Gaidai University	Japan	1	-
Keele University	United Kingdom	-	2
Kyungpook National University	South Korea	-	-
Ludwig Maximilians University	Germany	1	-
MCI Management Center Innsbruck	Austria	-	-
Nankai University	China	-	-
National Taiwan University	Taiwan	-	1
Nelson Mandela Metropolitan University	South Africa	-	-
Pforzheim University	Germany	2	9
Polytechnic School of the University of Sao Paulo	Brazil	-	2
Seoul National University	South Korea	3	3
Shanghai Jiao Tong University	China	-	-
Sichuan University	China	-	-
Sogang National University	South Korea	1	-
Swansea University	United Kingdom	1	-
Tsinghua University	China	-	-
University Grenoble Alpes	France	1	1
University of Chile	Chile	1	1
University of East Anglia	United Kingdom	1	4
University of Oviedo	Spain	2	1
University of Sydney	Australia	2	3
University of the Americas Puebla	Mexico	-	-
University of Tsukuba	Japan	-	-
University of Waikato	New Zealand	-	-
VU University Amsterdam	Netherlands	-	-
Waseda University	Japan	3	1
Yonsei University	South Korea	5	6

NUMBER OF LEARNING ABROAD STUDENTS BY EXCHANGE PROGRAMS

<u>SCHOLARSHIPS</u>

In 2016-2017, University of Utah students received \$442,408.00 in scholarships for Learning Abroad Programs, significantly increasing student access to global learning opportunities.



63% (\$279,000) OFFICE FOR GLOBAL ENGAGEMENT

SCHOLARSHIPS FUNDING BY SOURCE

SPONSOR	SCHOLARSHIP NAME	NUMBER OF AWARDS	TOTAL AMOUNT AWARDED
CIEE	Study Abroad Grant	1	\$500.00
CIEE	CIEE Global Access Initiative (GAIN) Grant	1	\$1,500.00
CIEE	CIEE Global Scholars Grant	1	\$10,000.00
TEAN	Need-based Scholarship	1	\$1,500.00
TEAN	Merit-based Scholarship	1	\$2,000.00
Dept of State	Benjamin A. Gilman Scholarship	3	\$15,500.00
US Dept of Education*	Foreign Language and Area Studies Scholarship	11	\$64,021.00
CEA Study Abroad	Affiliate Grant - Semester	7	\$1,750.00
CEA Study Abroad	Affiliate Grant - Summer	6	\$600.00
CEA Study Abroad	Travel Grant - \$1,000	4	\$4,000.00
CEA Study Abroad	Travel Grant - \$500	1	500.00
CEA Study Abroad	Travel Grant - \$350	1	350.00
CEA Study Abroad	Scholarship with Distinction	1	\$1,000.00
CEA Study Abroad	Global Education Scholarship	1	\$2,000.00
CEA Study Abroad	Generation Study Abroad Scholarship	1	\$750.00
CEA Study Abroad	Custom Program Scholarship	1	\$100.00
Semester at Sea	ISE Merit Grant	2	\$1,750.00
Semester at Sea	ISE Need Grant	2	\$4,500.00
Semester at Sea	Cabin Adjustment	1	\$6,000.00
U of U College of Humanities	Humanities Scholars International Capstone Scholarship	9	\$18,000.00
U of U Department of World Languages & Cultures	Learning Abroad Scholarship	4	\$3,000.00
U of U Division of Public Health	Global Public Health Learning Abroad Scholarship	2	\$2,000.00
U of U Division of Public Health	Global Public Health Innovation Competition	2	\$2,000.00
U of U International Programs Office	International Studies Study Abroad Scholarship	5	\$7,500.00
U of U International Programs Office	Middle East Studies Study Abroad Scholarship	4	\$6,837.00
U of U International Programs Office	Reza Ali Khazeni Memorial Scholarship for Graduate Study Abroad	1	\$4,000.00
Office for Global Engagement	Social Media Scholarship	17	\$20,500.00
Office for Global Engagement	Diversity Scholarship	12	\$10,500.00
Office for Global Engagement	Student Fee Scholarship	236	\$245,000.00
Office for Global Engagement	Merit Scholarship	1	\$1,000.00
Office for Global Engagement	Merit Scholarship	2	\$2,000.00
OVERAI	LL SCHOLARSHIPS TOTAL	342	\$442,408.00

The data in this section was provided by the Office for Global Engagement, University of Utah departments, Exchange partners, Affiliates, and government organizations.

GLOBAL U PROGRAM

The Global U Program is designed to help students turn their international experience into transferable skills that are used in their academic studies, their professional careers, and in the community. To complete the program, students earn Learning Abroad Badges for participating in programs. By combining Learning Abroad Programs with Career Development, Community Engagement, Language Immersion, and Research Experience, students learn to articulate their 21st century job skills in a valuable, marketable way.

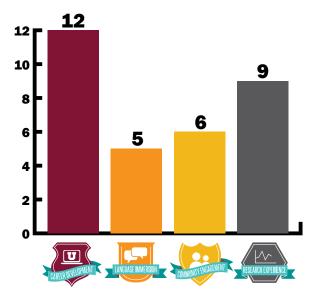
Over 149 students enrolled in the Global U Program during the 2016-2017 school year. The information in this section represents a summary of the Badges earned by University of Utah students while they were abroad during the 2016-2017 school year.

DESCRIPTION HOURS Helps students incorporate practical professional experience while providing 25 a global context to a student's chosen career field Encourages students to practice language skills in a variety of settings & 96 ANGUAGE IMMERSION understand how language interacts with culture Allows students to participate in intense academic inquiry & 25 consider how culture impacts international RESEARCH EXPERIEN research initiatives **Provides unique** insights into the host culture, encourages 25 communication, & FMFNT contributes to community initiatives

LEARNING ABROAD BADGES DEFINITIONS & REQUIRED HOURS

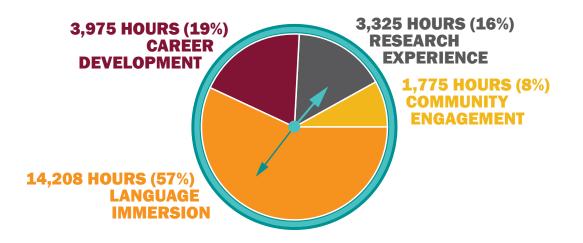


FACULTY-LED PROGRAMS OFFERING LEARNING ABROAD BADGES

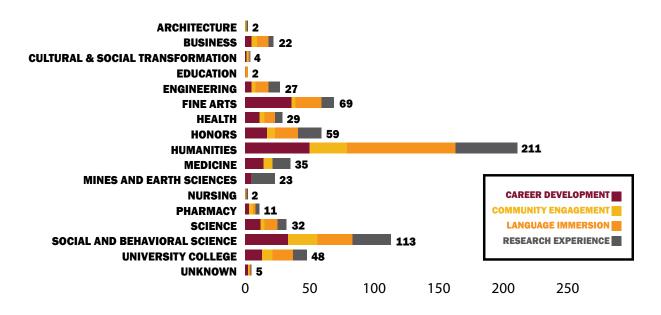


ANNUAL REPORT 2016-2017 GLOBAL U PROGRAM

NUMBER OF HOURS SPENT ON LEARNING ABROAD BADGES

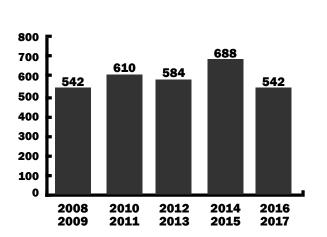


NUMBER OF LEARNING ABROAD BADGES EARNED BY COLLEGE/SCHOOL



LEARNING ABROAD

This section provides a macro-overview of enrollment trends in Learning Abroad at the University of Utah since 2008-2009.

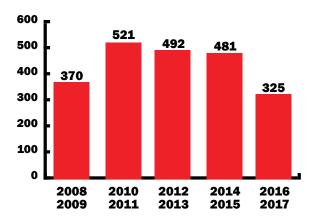


***NUMBER OF LEARNING ABROAD STUDENTS:**

OVERALL

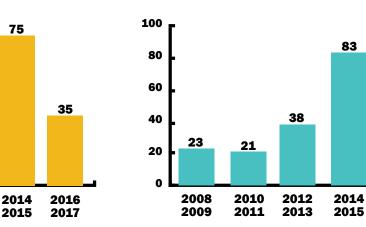
*NUMBER OF LEARNING ABROAD PARTICIPANTS:





NUMBER OF LEARNING ABROAD PARTICIPANTS: EXCHANGE PROGRAMS





*The 2016-2017 Academic Year was the first year that the Eccles Global program students were not included in the overall Learning Abroad student data.



OTHER UNIVERSITY OF UTAH DEPARTMENTS

Two additional offices at the University of Utah are engaged in global learning. The following section is an overview of departmental data, including the Eccles Global program and the Hinckley Institute's Global Internship program.

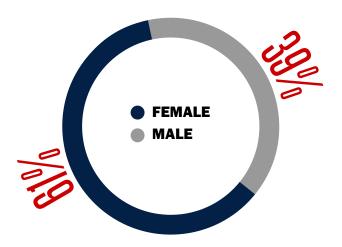
HINCKLEY

The Hinckley Institute Global Internship Program for U of U students. Global internships are available for undergraduate and graduate students in more than 50 countries.





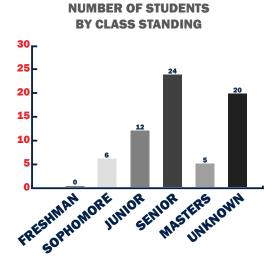
PERCENTAGE OF STUDENTS STUDENTS BY GENDER











ENROLLMENT BY PROGRAM LENGTHS

LENGTH	PERCENTAGE
SHORT-TERM	0%
MID-LENGTH	100%
LONG-TERM	0%

NUMBER OF STUDENTS BY HOST COUNTRY

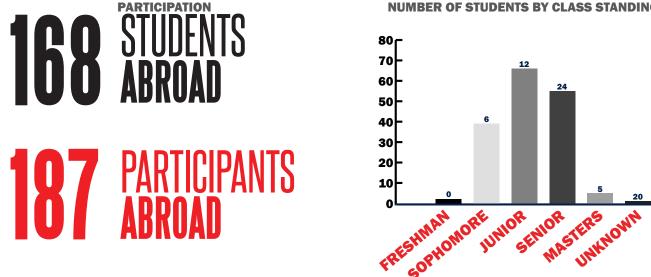
COUNTRY	HOST COUNTRY
Australia	1
Austria	1
Belgium	2
Botswana	1
Bulgaria	1
China	2
Costa Rica	1
Cuba	1
Ecuador	3
France	2
Germany	4
Ghana	2
Greece	1
Ireland	4
Italy	1
Japan	1
Jordan	3
Lebanon	1
Mexico	2
Peru	2
South Africa	8
Spain	5
Thailand	3
United Kingdom	16
Unknown	1

NUMBER OF STUDENTS BY MAJOR

MAJOR	STUDENTS	
Accounting	2	
Anthropology	1	
Biomedical Engineering	1	
Business	1	
Business Administration	1	
Chemical Engineering	1	
Chemistry	1	
Communication	4	
Economics	1	
Environmental & Sustainability Studies	1	
Finance	4	
French	1	
Health Promotion & Education	2	
International Studies	11	
International Affairs and Global Enterprise	1	
Mechanical Engineering	1	
Middle East Studies	1	
Political Science	6	
Pre-Law	2	
Psychology	4	
Social Work	3	
Unknown	20	

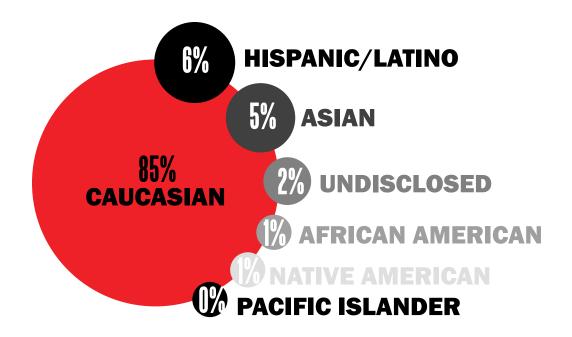
LEARNING ABROAD FCCI FS GI

Eccles Global offers learning abroad programs for students enrolled in the Business Scholars Program at the University of Utah.



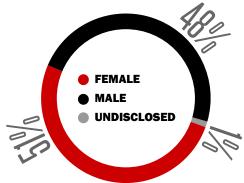
NUMBER OF STUDENTS BY CLASS STANDING

PERCENTAGE OF LEARNING ABROAD STUDENTS BY ETHNICITY



ECCLES GLOBAL

PERCENTAGE OF STUDENTS STUDENTS BY GENDER



ENROLLMENT BY PROGRAM LENGTHS

LENGTH	PERCENTAGE	
SHORT-TERM	100%	
MID-LENGTH	0%	
LONG-TERM	0%	

NUMBER OF PARTICIPANTS BY HOST COUNTRY

COUNTRY	HOST COUNTRY
France	88
Italy	32
Netherlands	75
Norway	45
Sweden	45
South Korea	40
Japan	40
United Kingdom	15

NUMBER OF STUDENTS BY MAJOR

MAJOR	STUDENTS	MAJOR	STUDENTS
Accounting	25	Operations Management	2
Business Administration	62	Parks, Recreation, and Tourism	1
Chemistry	1	Political Science	2
Communication	2	Pre-Business	31
Computer Engineering	1	Pre-Classics	1
Economics	1	Pre-Communication	1
Engineering	3	Pre-Computer Science	2
Entrepreneurship	2	Pre-Education	1
Finance	9	Pre-Film and Media Arts	1
French	1	Pre-Medicine	1
Health, Society, and Policy	1	Psychology	1
History	2	Quantitative Analysis of Markets	5
Information Systems	2	and Organizations	
International Studies	2	Sociology	1
Management	4	Spanish	1
Marketing	19	Speech & Hearing Science	1
Modern Dance	2	Undeclared	3



INSTITUTIONAL DATA

The following data provides combined totals for Learning Abroad Programs, Eccles Global programs, and the Hinckley Institute's Global Internship program.

